Roller Shades

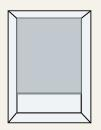


MEASURING INSTRUCTIONS

1. CHOOSE YOUR MOUNT

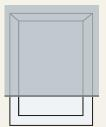
Inside:

- Mounted within the window frame itself
- A clean, uncluttered look
- For mounting depth requirements, refer to our "Specifications" tab online for each product you are ordering



Outside:

- Shade is mounted to the wall, ceiling or molding around the window
- Makes window area appear larger; helps hide unattractive windows or molding
- Requires at least 2" of flat space above window molding for mounting brackets



2. MEASURE YOUR WINDOW

Inside:

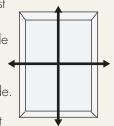
- Step 1: Measure the inside width at the top of the window. Round to the nearest ½".
 This is your ordering width.
 (Blindsgalore takes necessary deductions.)
- Step 2: Measure the height at 3 places: left side, middle and right side. Round up to the nearest ¹/₈". Enter the longest measurement on your worksheet. This is your ordering height.
- Note: Roller shade fabrics may be at least
 1 3/8" narrower than your ordering width to allow
 for the mounting brackets. If this will create too much of a
 light gap in your window, please consider ordering
 an outside mount shade.

Outside:

• Step 1: Measure the width of the area you want to cover. Remember that the fabric may be at least

1" narrower than the width you order, so we recommend adding at least 3 inches to each side to help eliminate light gaps and ensure privacy.

Enter this width on your worksheet; it is your ordering width and the width of the shade.



 Step 2: Measure the height of the area you want to cover including any extra overlap. Enter this height on your worksheet; it is your ordering height and the height of your shade.

Measuring Worksheet



•	O
Window 1	
Location of window	(always list width first)
Window 2	
Location of window	(always list width first)
Window 3	
Location of window 1. Product name: 2. Color name/number: 3. Mount type: Inside Outside (circle one) 4. Size: Width: Height: 5. 5. Lift type: Corded Cordless Motorized	(always list width first)
Window 4	
2. Color name/number:3. Mount type: Inside Outside (circle one)4. Size: Width:	(always list width first)
Height:	circle one)

877-702-5463 blindsgalore.com